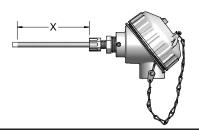
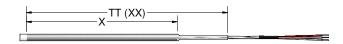
Special-Purpose

The assemblies listed below are designed for a broad range of applications that require resistance to corrosion and chemical attack. They provide very good temperature measurement and service life in plating, pickeling, and acid bath applications. The stainless steel sheath is coated with FEP and includes a fused FEP tip for excellent corrosion resistance.

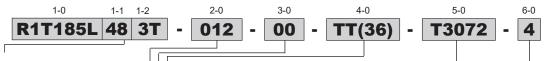




Maximum Temperature Rating 200 °C

ORDER CODES

Example Order Number:



1-0 Pt100 (α = 0.003 85 °C⁻¹) RTD Assemblies

7.00011121100			
CODE			TEMPERATURE
SINGLE	DUPLEX	TOLERANCE	RANGE
R1T185L	R1T285L	Grade B	(-200 to 200°C)
R5T185L	R5T285L	(1/5) Class B	(-200 to 200°C)
RBF185L	RBF285L	Class B	(-50 to 200°C)
RAF185L	RAF285L	Class A	(-50 to 200°C)

1-1 Sheath Diameters

310 33	
CODE	DIAMETERS (inches)
38	3/16
(236)8	6 mm
48	1/4

1-2	Element	Connection
-----	---------	------------

CODE	DESCRIPTION
2T	2 wire element
3T	3 wire element
4T	4 wire element

2-0 'X' Dimension

Insert 3 Digit Sheath Length (X dimension) in Inches.

3-0 Sheath Mountings

CODE	DESCRIPTION
00	No fitting

Re-Adjustable Compression Fittings

,			
CODE	DESCRIPTION		AVAILABLE SHEATH DIAMETERS (inches)
56B	FEP	1/4	6 mm
56C	FEP	1/2	6 mm

6-0 Leadwire Terminations

CODE	DESCRIPTION	
0	No termination	
2	2" split leads, 1/4" stripped	
3	2" split leads with spade lugs	
4	Standard plug	
6	Miniature plug	
Options		
MC	Mating connector	
RB	Rubber boot	

5-0 Extension Leadwire

CODE	DESCRIPTION
Т3	Fluoropolymer insulation - stranded conductor

4-0 Head Terminations

CODE	DESCRIPTION	
8HN63	White polypropylene screw-cover head with 1/2" NPT stainless steel hex mounting fitting	
9HP63	White polypropylene screw-cover head with 1/2" NPT bushing holding head to sheath	
56CF63 ^[1]	White polypropylene screw-cover head with FEP compression fitting holding head to sheath	
[1] Only available with 6 mm OD sheath		

Sheath Terminations

DESCRIPTION		
Standard plug		
Standard jack		
Options		
Mating connector		
Rubber boot		

Leadwire Transitions

CODE	DESCRIPTION	
TT	FEP coating: both sheath and leads (specify total length of FPE coating) Example: TT(36)	
15	Extension leadwire transition with relief spring	
16	Extension leadwire transition with heat-shrink tubing	

