

Datasheet

To view or download the latest technical information about this product, including specifications, dimensions, accessories, and wiring, go to www.bannerengineering.com.



WARNING:

- Do not use this device for personnel protection
- Using this device for personnel protection could result in serious injury or death.
- This device does not include the self-checking redundant circuitry necessary to allow its use in
 personnel safety applications. A device failure or malfunction can cause either an energized (on) or deenergized (off) output condition.

Models

Models ¹		LED Color ²	
	T8LGXXPQP	Color 1: Green	
- Contraction of the contraction	T8LXRXPQP	Color 2: Red	
	T8LXXYPQP	Color 3: Yellow	
I	 Polycarbonate/ABS alloy housing, thermoplastic diffuser. IP67 		
	M18GXXPQ	Color 1: Green	
	M18XRXPQ	Color 2: Red	
	M18XXYPQ	Color 3: Yellow	
	 Nickel-plated brass housing, thermoplastic diffuser. Fully encapsulated IP67 		
	K30LGXXPQ	Color 1: Green	
	K30LXRXPQ	Color 2: Red	
	K30LXXYPQ	Color 3: Yellow	
	 22 mm threaded polycarbonate base, translucent polycarbonate dome. Fully encapsulated IP67, IP69K per DIN 40050-9 		
	K50LGXXPQ	Color 1: Green	
	K50LXRXPQ	Color 2: Red	
	K50LXXYPQ	Color 3: Yellow	
	 30 mm threaded polycarbonate base, translucent polycarbonate dome. Fully encapsulated IP67, IP69K per DIN 40050-9 		
	K50FLGXXPQ	Color 1: Green	
Ģ	K50FLXRXPQ	Color 2: Red	
	K50FLXXYPQ	Color 3: Yellow	
	 ABS base, translucent polycarbonate dome. Fully encapsulated IP67, IP69K per DIN 40050-9 		



1

T8L Models: Standard quick-disconnect models are listed. To order the integral 4-wire cabled model, omit the suffix QP. For example, T8LGXXP.
 K30FL Models: Standard integral 4-pin M12 quick-disconnect connector models are listed. For 2 m (6.5 ft) integral 4-wire cabled model, omit suffix Q. For example K30LGRXP. For 150 mm (6 inch) PVC-jacketed cable with 4-pin M12 quick-disconnect connector, replace suffix Q with QP. For example, K30LGRXPQP. For terminal model, replace suffix Q with T. For example, K30LGRXPT.

[•] K80L Models: Standard integral 4-pin M12 quick-disconnect connector models are listed. To order the terminal-wired model, omit suffix Q. For example, K80LGXXP.

[•] Other Models: Standard integral 4-pin M12 quick-disconnect connector models are listed. To order the 2 m (6.5 ft) integral 4-wire cable model, omit suffix Q. For example, M18GXXP. To order the 150 mm (6 inch) PVC-jacketed cable with 4-pin M12 quick-disconnect connector, replace suffix Q with QP. For example, M18GXXPQP.

Models with a quick disconnect require a mating cordset.

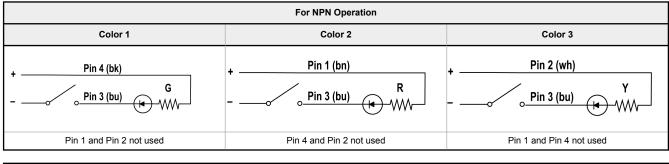
² Contact Banner Engineering for other colors and color combinations.

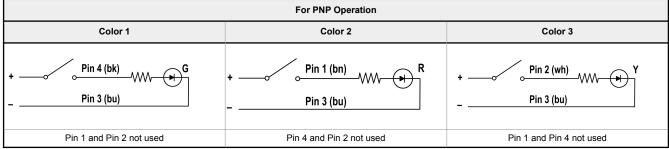
Models 1		LED Color 2	
	K80LGXXPQ	Color 1: Green	
0	K80LXRXPQ	Color 2: Red	
	K80LXXYPQ	Color 3: Yellow	
	Polycarbonate base, translucent polycarbonate dome.Fully encapsulated IP67		

The following models are no longer available for order, but are still covered by the information in this document.

Models 1		LED Color ²	
	T18GXXPQ	Color 1: Green	
	T18XRXPQ	Color 2: Red	
	T18XXYPQ	Color 3: Yellow	
T	Thermoplastic polyester housing, thermoplastic diffuser.Fully encapsulated IP67		
	T30GXXPQ	Color 1: Green	
	T30XRXPQ	Color 2: Red	
	T30XXYPQ	Color 3: Yellow	
	Thermoplastic polyester housing, thermoplastic diffuser.Fully encapsulated IP67		

Wiring





Wiring Key

1

1. Brown (bn)

2. White (wh)

3. Blue (bu) 4. Black (bk)

K80L Models: Standard integral 4-pin M12 quick-disconnect connector models are listed. To order the terminal-wired model, omit suffix Q. For example, K80LGXXP.

 Other Models: Standard integral 4-pin M12 quick-disconnect connector models are listed. To order the 2 m (6.5 ft) integral 4-wire cable model, omit suffix Q. For example, M18GXXP. To order the 150 mm (6 inch) PVC-jacketed cable with 4-pin M12 quick-disconnect connector, replace suffix Q with QP. For example, M18GXXPQP.

Models with a quick disconnect require a mating cordset.

2 Contact Banner Engineering for other colors and color combinations.

T8L Models: Standard quick-disconnect models are listed. To order the integral 4-wire cabled model, omit the suffix QP. For example, T8LGXXP.
 K30FL Models: Standard integral 4-pin M12 quick-disconnect connector models are listed. For 2 m (6.5 ft) integral 4-wire cabled model, omit suffix Q. For example K30LGRXP. For 150 mm (6 inch) PVC-jacketed cable with 4-pin M12 quick-disconnect connector, replace suffix Q with QP. For example, K30LGRXPQP. For terminal model, replace suffix Q with T. For example, K30LGRXPT.

Specifications

Supply Voltage and Current

T8L models: 10 V DC to 30 V DC at 20 mA maximum

T18, M18, and K30L models: 10 V DC to 30 V DC at 25 mA maximum per LED color

T30 models: 10 V DC to 30 V DC at 40 mA maximum per LED color K50L, K50FL, and K80L models: 18 V DC to 30 V DC at 40 mA maximum per LED color

Indicators

Entire translucent diffuser or dome provides indication. Green and yellow, when connected to discrete output of 3-wire or 4-wire sensors. For other colors, contact factory for availability.

Input Response Time

Indicator ON/OFF: 1 ms max.

Environmental Rating

Rated IP67. T8L not encapsulated; K80L has encapsulated electronics only; other models fully encapsulated. K30L, K50L, and K50FL QD models meet IP69K per DIN 40050-9.

K30L, K50L, and K50FL QD models meet IP69K per DIN 40050-9. Cabled models also meet IP69K if the cable and cable entrance are protected from high-pressure spray.

Operating Conditions

Temperature: -40 °C to +50 °C (-40 °F to +122 °F)

Certifications

All models:



Banner Engineering Europe Park Lane, Culliganlaan 2F bus 3, 1831 Diegem, BELGIUM

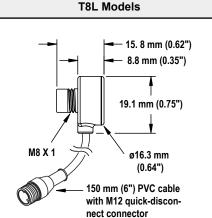
K50L, K50FL, T18, and T30 models only:

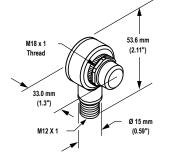
UK CA Turck Banner LTD Blenheim House, Blenheim Court, Wickford, Essex SS11 8YT, Great Britain

K30L and K50L models only:



Dimensions





T18 Models

Connections

T8L models: 150 mm (6 in) PVC-jacketed cable with a 4-pin M12 male quick-disconnect connector (QP) or 2 m (6.5 ft) unterminated 4-wire integral cable, depending on model

K30L models: Integral 4-pin M12 male quick-disconnect connector (Q), 150 mm (6 in) PVC-jacketed cable with a 4-pin M12 male quick-disconnect connector (QP), 2 m (6.5 ft) unterminated 4-wire integral cable, or 5 color-coded screw terminal for up to 16 AWG wire, depending on model. Screw terminal max torque: 0.11 N·m (1.0 lbf·in).

terminal max torque: 0.11 N·m (1.0 lbf·in). **K80L models:** Integral 4-pin M12 male quick-disconnect connector (Q) standard; terminal-wired models available for use with bulk cable; compression fitting optional. Contact Factory for cable information. **Other models:** Integral 4-pin M12 male quick-disconnect connector (Q), 150 mm (6 in) PVC-jacketed cable with a 4-pin M12 male quick-disconnect connector (QP), or 2 m (6.5 ft) unterminated 4-wire integral cable, depending on model

Construction

See Models lists

Required Overcurrent Protection

A W

WARNING: Electrical connections must be made by qualified personnel in accordance with local and national electrical codes and regulations.

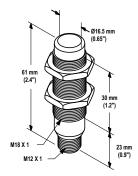
Overcurrent protection is required to be provided by end product application per the supplied table. Overcurrent protection may be provided with external fusing or via Current

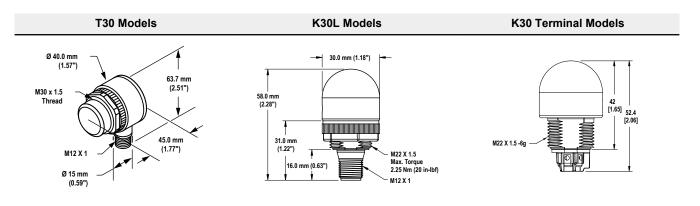
Overcurrent protection may be provided with external fusing or via Current Limiting, Class 2 Power Supply.

Supply wiring leads < 24 AWG shall not be spliced.

Supply Wiring (AWG) Required Overcurrent Protection (Amps)	
20	5.0
22	3.0
24	2.0
26	1.0
28	0.8
30	0.5

M18 Models

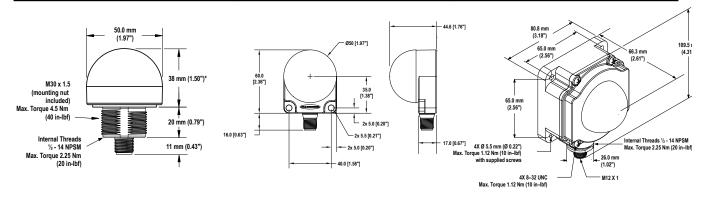




K50L Models

K50FL Models

K80L Models



Accessories

Cordsets

4-Pin Threaded M12 Cordsets—Single Ended						
Model	Length	Style	Dimensions	Pinout (Female)		
MQDC-406	2 m (6.56 ft)		. 44 Ture			
MQDC-415	5 m (16.4 ft)	Straight		2		
MQDC-430	9 m (29.5 ft)		M12 x 1 ø 14.5		1 = Brown 2 = White 3 = Blue	
MQDC-450	15 m (49.2 ft)					
MQDC-406RA	2 m (6.56 ft)	Right-Angle	, 32 Тур. ,			
MQDC-415RA	5 m (16.4 ft)		[1.26"]	2	4 = Black	
MQDC-430RA	9 m (29.5 ft)				5 = Unused	
MQDC-450RA	15 m (49.2 ft)		M12 x 1			

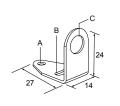
Brackets

For more information about these and other available brackets, visit www.bannerengineering.com. K50FL models include a 48 mm (1.9 in) circular hook-and-loop mounting kit for easy mounting with no additional hardware required.

For use with T8L models

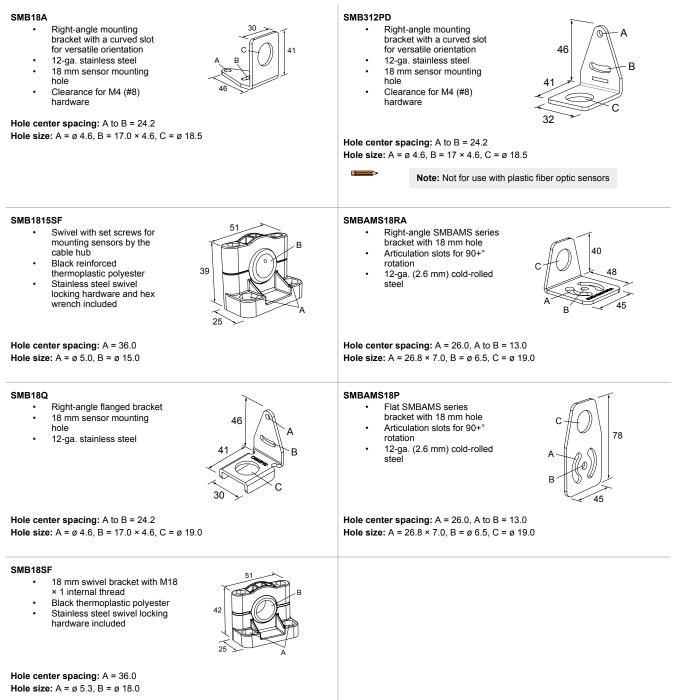
SMB8MM

- Right-angle bracket
- 300 series stainless steel

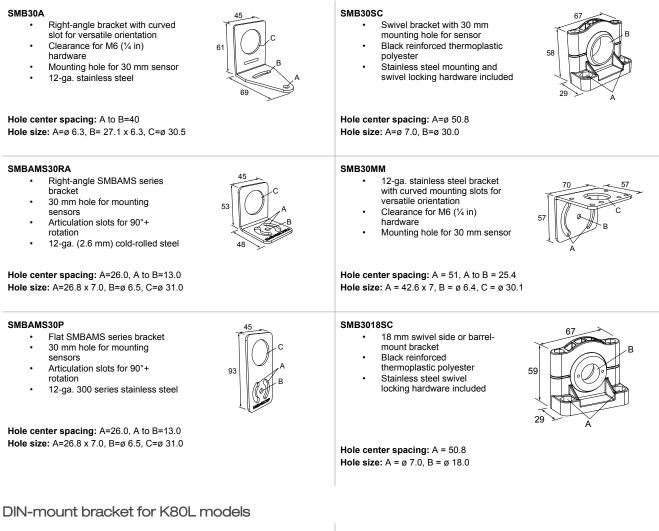


Hole size: A = Ø 3.5, B = 4.9 × 3.6, C = Ø 8.4

For use with M18 and T18 models or base-mount T30 models

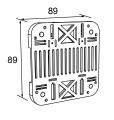


For use with T30 models or base-mount K50L models



SMBDX80DIN

- Black reinforced
 thermoplastic
- Bracket for mounting on a 35 mm DIN rail



Banner Engineering Corp. Limited Warranty

Banner Engineering Corp. warrants its products to be free from defects in material and workmanship for one year following the date of shipment. Banner Engineering Corp. will repair or replace, free of charge, any product of its manufacture which, at the time it is returned to the factory, is found to have been defective during the warranty period. This warranty does not cover damage or liability for misuse, abuse, or the improper application or installation of the Banner product.

THIS LIMITED WARRANTY IS EXCLUSIVE AND IN LIEU OF ALL OTHER WARRANTIES WHETHER EXPRESS OR IMPLIED (INCLUDING, WITHOUT LIMITATION, ANY WARRANTY OF MERCHANTABILITY OR FITNESS FOR A PARTICULAR PURPOSE), AND WHETHER ARISING UNDER COURSE OF PERFORMANCE, COURSE OF DEALING OR TRADE USAGE.

This Warranty is exclusive and limited to repair or, at the discretion of Banner Engineering Corp., replacement. IN NO EVENT SHALL BANNER ENGINEERING CORP. BE LIABLE TO BUYER OR ANY OTHER PERSON OR ENTITY FOR ANY EXTRA COSTS, EXPENSES, LOSSES, LOSS OF PROFITS, OR ANY INCIDENTAL, CONSEQUENTIAL OR SPECIAL DAMAGES RESULTING FROM ANY PRODUCT DEFECT OR FROM THE USE OR INABILITY TO USE THE PRODUCT, WHETHER ARISING IN CONTRACT OR WARRANTY, STATUTE, TORT, STRICT LIABILITY, NEGLIGENCE, OR OTHERWISE.

Banner Engineering Corp. reserves the right to change, modify or improve the design of the product without assuming any obligations or liabilities relating to any product previously manufactured by Banner Engineering Corp. Any misuse, abuse, or improper application or installation of this product or use of the product for personal protection applications when the product is identified as not intended for such purposes will void the product warranty. Any modifications to this product without prior express approval by Banner Engineering Corp will void the product warranties. All specifications or update documentation at any time. Specifications and product information in English supersede that which is provided in any other language. For the most recent version of any documentation, refer to:

For patent information, see www.bannerengineering.com/patents

