


DeZURIK KGO O-PORT GATE VALVES

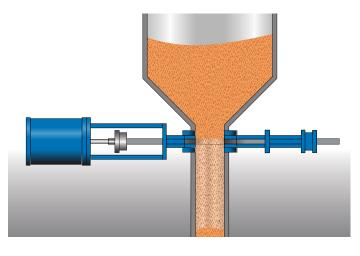
Design & Construction

DeZURIK KGO O-Port Gate Valves can be used on virtually all types of liquids, slurries and dry materials, but are specially designed to handle high-consistency paper stock, wood chips, fly ash, and slurries with high solids content and highly viscous fluids. KGO Valves are ideally suited for High Density Cleaners, Cyclones, Trash Dump Valves and Refiner Bypass or Isolation applications in the Pulp & Paper, Mining and Power industries.

DeZURIK KGO-CST Valves are available is sizes 2-24" (50-600mm) and feature a cast body rated to 150 psi CWP, and with uni-directional face sealing. Metal or resilient seats are available in 316 Stainless Steel, Terpolymer of Ethylene, Propylene and A Diene (EPDM), PTFE or Reinforced PTFE.

Hilton KGO-FAB Valves (H-1500 Thru Port) are available in sizes 2-66" (50-1700mm) with a wide variety of flange drillings, body materials, gate materials and hard facing options. They feature a fully fabricated body. Unidirectional seating is standard with bi-directional sealing available as an option. In addition, multiple packing options, seat options and seat facing options are available to meet the most rigorous applications.





Ideally Suited for Standing Column of Dry Material

DeZURIK KGO-CST O-Port and the KGO-FAB (Hilton H-1500 Thru-Port) Valves are capable of closing through a standing column of dry material. As the gate slides closed, it carries a slice of the media into the valve body. When the valve slides open, it pulls the slice of media from the body back into the flowing media stream. To view an animation of how these valves work, go to the DeZURIK KGO product page or the Hilton Thru-Port Gate Valve (H-1500) product page at www.dezurik.com.

Full Port Reduces Turbulence


Full standard port diameter on the O-Port Gate Valves reduces turbulence and pressure loss.

Replaceable Seats

Seat faces are protected from the media in the full open and closed position. Metal and resilient seats are easily replaceable in the field on KGO-CST valves.

Purge Ports Facilitate Cleaning

Purge Ports in the chest and lower body area allow periodic purging to prevent clogging.



Precision Ground Stainless Steel Gate

The 316 Stainless Steel gate is precision ground on all sides. Edges are beveled to maximize packing life.

Common Actuator Mounting

DeZURIK KGO-CST O-Port Valves are available with handwheel actuators or can be supplied with the same powered actuators as the popular DeZURIK KGC Cast Stainless Steel Knife Gate Valves.

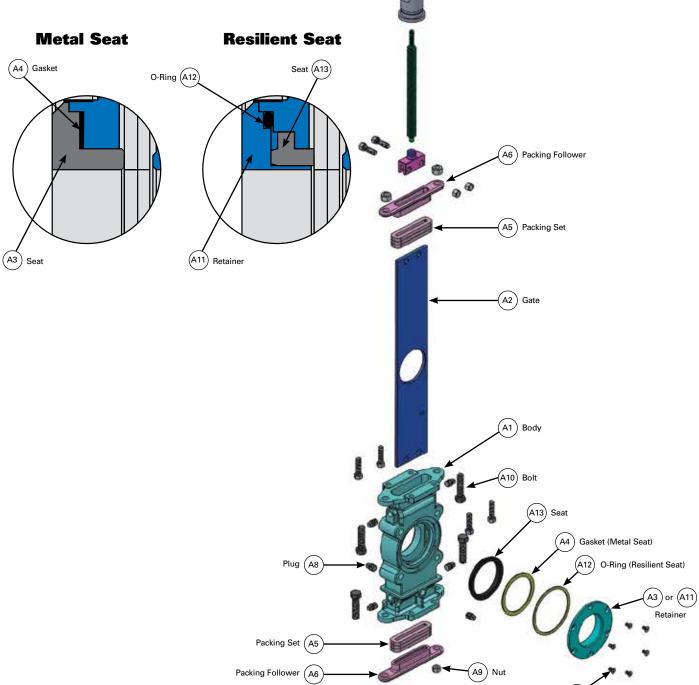




Materials of Construction KGO Cast Design

Item	Description	Material
A1	Body	316 Stainless Steel, A351 CF8M
A2	Gate	316 Stainless Steel, A240
A3	Seat (Metal Seat Only)	316 Stainless Steel, A351 CF8M
A4	Gasket (Metal Seat Only)	Fluoro Rubber
A5	Packing Set	Braided PTFE
A6	Packing Follower	316 Stainless Steel, A351 CF8M
A7	Screw	316 Stainless Steel
A8	Plug	316 Stainless Steel
A9	Nut	304 Stainless Steel
A10	Bolt	304 Stainless Steel
A11	Retainer (Resilient Seat Only)	316 Stainless Steel, A351 CF8M
A12	O-Ring (Resilient Seat Only)	Fluoro Rubber
A13	Cook (Booklingt Cook Only)	Terpolymer of Ethylene, Propylene and A Diene (EPDM)
AIS	Seat (Resilient Seat Only)	PTFE
		Reinforced PTFE





Valve Selection

Shut-Off Capabilities

Seat type	Shut-Off
Metal	MSS-SP81
Terpolymer of Ethylene, Propylene and A Diene (EPDM)	Dir. Taka
PTFE	Drip-Tight
Reinforced PTFE	

Pressure Ratings

Valve Style	Maximum Pressure*
KGO-CST <u>2-24"</u> (50-600)	150 psi CWP 1000 kPa CWP
W00 515	150 psi CWP 1000 kPa CWP
KGO-FAB <u>2-66"</u> (50-1700)	285 psi CWP 1960 kPa CWP
(50-1700)	740 psi CWP 5100 kPa CWP

Temperature Ratings

Seat Material	Temperature Rating*
Terpolymer of Ethylene, Propylene and A Diene (EPDM)	To 250°F (122°C)
PTFE	to 450°F (230°C)
Reinforced PTFE	to 500°F (260°C)
Metal Seat	Temperature Limit of Packing

^{*}Higher temperature ratings available on application.

Applicable Standards

DeZURIK KGO Valves are designed and/or tested to meet the following standards:		
ASME B16.10	Meets Face-to-Face and End-to-End Dimensions of Valves	
ASME B16.5	Conforms to Pipe Flanges and Flanged Fittings NPS 1/2 Through NPS 24 Metric/Inch Standard	
MSS SP-81	Face-to-face and testing meets Stainless-Steel or Stainless-Steel-Lined, Bonnetless, Knife Gate Valves with Flanged Ends	

Flow Parameters

Valve Size	<u>Cv*</u> Kv* 100% Open	K** Resistance	Area of Opening (in²/cm²)
<u>2"</u>	378	0.10	<u>3.1</u>
50mm	326		20
<u>3"</u>	<u>590</u>	0.10	4.9
80mm	510		32
<u>4"</u>	<u>850</u>	0.10	7.1
100mm	730		46
<u>5"</u>	<u>1510</u>	0.10	<u>19.6</u>
125mm	1300		127
<u>6"</u>	3400	0.10	<u>28.3</u>
150mm	2930		182
<u>8"</u>	<u>6050</u>	0.10	<u>50.3</u>
200mm	5200		324
<u>10"</u>	<u>9450</u>	0.10	<u>78.5</u>
250mm	8200		507
<u>12"</u>	<u>13600</u>	0.10	<u>113</u>
300mm	11700		730
<u>14"</u>	<u>16600</u>	0.10	138
350mm	14300		890
<u>16"</u>	<u>22000</u>	0.10	<u>183</u>
400mm	19000		1178
<u>18"</u>	28100	0.10	<u>234</u>
450mm	24200		1508
<u>20"</u>	35000	0.10	<u>291</u>
500mm	30200		1878
<u>24"</u>	<u>51100</u>	0.10	<u>425</u>
600mm	44000		2739

 $\begin{array}{lll} \text{L=} \underbrace{\text{KxD}}_{f} & \text{Where} & \text{L} & = & \text{Equivalent length of pipe in feet} \\ \text{f} & \text{K} & = & \text{Resistance coefficient} \\ \text{D} & = & \text{Pipe diameter in feet} \\ \text{f} & = & \text{Friction factor, related to type of pipe} \end{array}$

Weights **KGO-CST Body Style**

Valve with		
Handwheel		
<u>18</u>		
9		
<u>26</u>		
12		
<u>27</u>		
13		
<u>40</u>		
19		
<u>81</u>		
37		
<u>110</u>		
50		
<u>149</u>		
68		
<u>232</u>		
106		
<u>314</u>		
143		
<u>392</u>		
178		
<u>527</u>		
240		
<u>840</u>		
382		

Pounds Kilograms

Contact DeZURIK for weights of KGO-FAB Valves

KGO-CST Body Style with Cylinder

Valve Size	Cylinder Size	Valve with Cylinder Weight	
<u>2"</u> 50mm	CY-PC4-S1	37 17	
<u>3"</u> 80mm	CY-PC6-S1	<u>65</u> 30	
<u>4"</u> 100mm	CY-PC8-S1	<u>66</u> 30	
<u>6"</u> 150mm	CY-PC8-S1	<u>95</u> 44	
<u>8"</u> 200mm	CY-PC10-S1	<u>236</u> 108	
10"	CY-PC10-S1	<u>246</u> 112	
250mm	CY-PC12-S1	<u>264</u> 120	
<u>12"</u>	CY-PC12-S1	<u>347</u> 158	
300mm	CY-PC14-S1	444 202	
<u>14-24"</u> 350-600mm	On Application		

<u>Pounds</u> Kilograms

^{*}Cv = Flow in GPM of water at 1 psi pressure drop.
Kv = Flow in m3/hr. of water at 100 kPa pressure drop.
** K = The resistance coefficient of the valve. The constant (K) can be used to determine the equivalent length of pipe.

Ordering

To order, simply complete the valve order code from information shown. An ordering example is shown for your reference.

Valve Style Give valve style code as follows:

= O-Port Gate Valves

Valve Size Give valve size code as follows: (50mm) (600mm) (80mm) (700mm) 4" (100mm) (750mm) 6" (150mm) 32 32" (800mm) 36 42 36" 8" (200mm) (900mm) 10 10" 42" (1100mm) (250mm) = 12 (300mm) 48 48" 12" (1200mm) 14 14" (350mm) 54 (1400mm) 60" (400mm) (1500mm) 18 18" (450mm) (1700mm) 20 20" (500mm)

Body Style

Give body style code as follows:

Cast Design 2-24" (50-600mm) Fabricated Design 2-66" (50-1700mm)

End Connection

Give end connection code as follows:

Body Style CST

Flanged, ASME 150

Body Style FAB

Flanged, ASME 150

F110

Flanged, ISO 7500-1 or DIN 10 or BS4504/10 Flanged, ISO 7500-1 or DIN 16 or BS4504/16 F116

F1J1 F1DA

Flanged, JIS10 t Flanged, AS2129 Table D Flanged, AS2129 Table E

F1EA Flanged, ASME 300

Body MaterialGive body material code as follows:

Body Style CST

316 Stainless Steel

Body Style FAB

304 Stainless Steel

S2 316 Stainless Steel

317 Stainless Steel S3

CS Carbon Steel

AΑ Alloy 20

Hastelloy C

Packing Material

Give packing material code as follows:

Body Style CST

SMP = PTFE Braided Packing to 500°F (260°C) (pH Range 0-14)

Body Style FAB

MSP =

Square Braided PTFE Impregnated Synthetic Fiber to 500°F (260°C) (pH Range 4-10)
PTFE Braided Packing to 500°F (260°C) (pH Range 0-14) SMP = Square Braided PTFE Impregnated Synthetic Fiber with CWP = one ring Copper Wire Braided Scraper to 500°F (260°C) (pH

Range 4-10) Not for use on clear liquid service

High Temperature Braided Packing to 1000°F (540°C) HB =

(pH Range 4-10)
Expanded PTFE fiber with graphite live loading with GLCW =

copper wiper, 450°F (232°C)

ASP = Self Adjusting PTFE Braided Packing with AFLAS

Fluoroelastomer Cord to 400°F (205°C) (pH Range 0-14) Dry Service, Dry PTFE Braided Packing with Solid PTFE Cord to 500°F (260°C) (pH Range 0-14) TDP =

Note: The limiting factor in valve selection is the lowest temperature limit of the packing or seat.

Gate Material

Give gate material code as follows:

Body Style CST

316 Stainless Steel

Body Style FAB

304 Stainless Steel

S2 316 Stainless Steel

S3 317 Stainless Steel

410 Stainless Steel S8

HC Hastelloy C

CSH Hardened Carbon Steel

Alloy 20 AA

Hardened 17-4 PH Stainless Steel S5

TN

Seat Material Give seat material code as follows:

Body Style CST

316 Stainless Steel EPDM = Terpolymer of Ethylene, Propylene and A Diene (EPDM)

RT Reinforced PTFE

Body Style FAB

Carbon Steel

CS S1 304 Stainless Steel 316 Stainless Steel

S2 S3 317 Stainless Steel

S5 Hardened 17-4 PH Stainless Steel

AΑ Alloy 20 TN Titanium

Hastellov C HC Reinforced PTFE

Seat FacingGive seat facing code as follows:

Body Style CST

No Coating, Replaceable

Body Style FAB

No Coating, Replaceable

Tungsten Carbide (Welded), Replaceable Chrome Carbide, Replaceable TWR

CCR

Available with CS, S1, S2 or S3 Seat Material only Cobalt Chromium Alloy Overlay, Replaceable

SNR Cobalt Chromium Alloy Overlay, Non-Replaceable

Tungsten Carbide, Replaceable

CWP Rating

Give CWP rating code as follows:

Body Style CST

150 psi (1030 kPa)

Body Style FAB

150 psi (1030 kPa)F1, F110, F116, F1J1, F1DA or F1EA CL150 bodies with MSP, HDP, CWP, SMP or TDP packing

0 - 285 psi (1960 kPa)F1, F110, F116, F1J1, F1DA or F1EA

CL150 bodies with GLCW or ASP packing

0 - 740 psi (5090) kPaF2 CL300 bodies with GLCW or

ASP packing

Ordering Example:

KGO,16,CST,F1,S2,SMP,S2-S2-NR,3*Actuator

Actuator Sizing

To order handwheel or cylinder actuators, add the appropriate order code from the chart to the valve order code.

Handwheel Actuator

Valve Size	Order Code 304 Stainless Steel Yoke	Maximum Pressure Differential psi/kPa	
<u>2"</u> 50mm	MN-HD8-S1	<u>150</u> 1035	
<u>3"</u> 80mm	MN-HD8-S1	<u>150</u> 1035	
<u>4"</u> 100mm	MN-HD10-S1	<u>150</u> 1035	
<u>6"</u> 150mm	MN-HD12-S1	<u>150</u> 1035	
<u>8"</u> 200mm	MN-HD16-S1	<u>150</u> 1035	
<u>10"</u> 250mm	MN-HD20-S1	<u>150</u> 1035	
<u>12"</u> 300mm	MN-HD20-S1	<u>150</u> 1035	
<u>14"</u> 350mm	MN-HD24-S1	<u>150</u> 1035	
<u>16"</u> 400mm	MN-HD24-S1	<u>150</u> 1035	
<u>18"</u> 450mm	MN-HD24-S1	<u>150</u> 1035	
<u>20"</u> 500mm	MN-HD30-S1	<u>150</u> 1035	
<u>24"</u> 600mm	MN-HD30-S1	<u>150</u> 1035	

Cylinder Actuator 60 psi (410 kPa) Air Supply

Valve Size	Order Code 304 Stainless Steel Yoke	Maximum Pressure Differential psi/kPa		
<u>2"</u> 50mm	CY-PC4-S1	<u>150</u> 1035		
<u>3"</u> 80mm	CY-PC6-S1	<u>150</u> 1035		
<u>4"</u> 100mm	CY-PC8-S1	<u>150</u> 1035		
<u>6"</u> 150mm	CY-PC8-S1	<u>150</u> 1035		
<u>8"</u> 200mm	CY-PC10-S1	<u>150</u> 1035		
<u>10"</u> 250mm	CY-PC12-S1	<u>150</u> 1035		
<u>12"</u> 300mm	CY-PC14-S1	<u>150</u> 1035		
<u>14"</u> 350mm				
<u>16"</u> 400mm				
<u>18"</u> 450mm	On Application			
<u>20"</u> 500mm				
<u>24"</u> 600mm				

80 psi (550 kPa) Air Supply

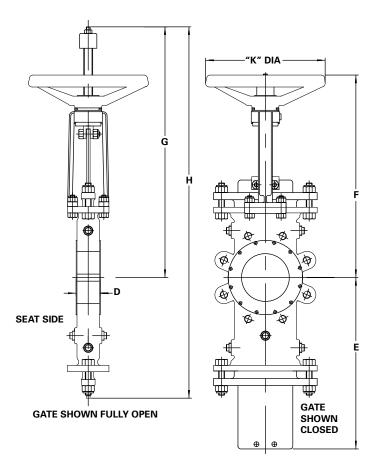
Valve Size	Order Code 304 Stainless Steel Yoke	Maximum Pressure Differential psi/kPa		
<u>2"</u> 50mm	CY-PC4-S1	<u>150</u> 1035		
<u>3"</u> 80mm	CY-PC6-S1	<u>150</u> 1035		
<u>4"</u> 100mm	CY-PC6-S1	<u>150</u> 1035		
<u>6"</u> 150mm	CY-PC8-S1	<u>150</u> 1035		
<u>8"</u> 200mm	CY-PC10-S1	<u>150</u> 1035		
<u>10"</u> 250mm	CY-PC10-S1	<u>150</u> 1035		
<u>12"</u> 300mm	CY-PC12-S1	<u>150</u> 1035		
<u>14"</u> 350mm				
<u>16"</u> 400mm				
<u>18"</u> 450mm	On Application			
<u>20"</u> 500mm				
<u>24"</u> 600mm				

Dimensions

KGO-CST Valve and Handwheel

Valve Dimens				nsions		
Size	D	E	F	G	Н	K
<u>2"</u>	<u>1.88</u>	10.80	<u>13.30</u>	<u>15.50</u>	24.10	8.00
50mm	48	274	338	394	612	203
3"	2.00	<u>12.10</u>	<u>15.40</u>	<u>18.60</u>	27.50	8.00
80mm	51	307	391	472	699	203
4"	2.00	14.10	<u>17.10</u>	21.30	31.20	10.00
100mm	51	358	434	541	792	254
<u>6"</u>	2.25	<u>19.40</u>	<u>19.60</u>	25.90	39.10	12.00
150mm	57	493	498	658	993	305
8"	2.75	24.60	24.10	32.30	48.60	16.00
200mm	70	625	612	820	1234	406
10"	2.75	29.50	26.90	37.10	56.40	20.00
250mm	70	749	683	942	1433	508
12"	3.00	35.10	31.70	44.10	66.80	20.00
300mm	76	892	805	1120	1697	508
14"	3.00	38.60	<u>37.10</u>	50.80	<u>75.70</u>	24.00
350mm	76	980	942	1290	1923	610
<u>16"</u>	3.50	44.50	41.50	<u>57.20</u>	86.10	24.00
400mm	89	1130	1054	1453	2187	610
18"	3.50	49.70	43.80	61.80	93.60	24.00
450mm	89	1262	1113	1570	2377	610
20"	4.50	54.80	<u>47.80</u>	<u>67.80</u>	102.70	30.00
500mm	114	1392	1214	1722	2609	762
24"	4.50	65.10	54.40	78.40	119.50	30.00
600mm	114	1654	1382	1991	3035	762

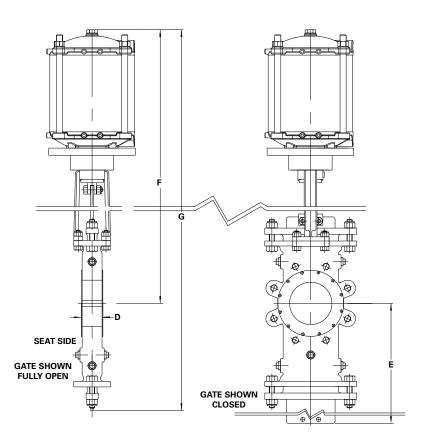
Inches Millimeters



KGO-CST Valve and Cylinder

Valve	Dimensions			
Size	D	E	F	G
<u>2"</u>	<u>1.88</u>	10.80	<u>25.00</u>	33.60
50mm	48	274	635	853
<u>3"</u>	2.00	<u>12.10</u>	<u>27.10</u>	<u>36.00</u>
80mm	51	307	688	914
<u>4"</u>	2.00	<u>14.10</u>	<u>30.15</u>	<u>40.05</u>
100mm	51	358	766	1017
<u>6"</u>	2.25	<u>19.40</u>	34.98	<u>48.18</u>
150mm	57	493	888	1224
<u>8"</u>	2.75	24.60	<u>41.53</u>	<u>57.83</u>
200mm	70	625	1055	1469
<u>10"</u>	2.75	<u>29.50</u>	50.37	69.97
250mm	70	749	1279	1770
<u>12"</u>	3.00	<u>35.10</u>	<u>55.13</u>	<u>77.83</u>
300mm	76	892	1400	1977
<u>14-24"</u> 350-600mm	On Application			

<u>Inches</u> Millimeters



Sales and Service



250 Riverside Ave. N. Sartell, Minnesota 56377 • Phone: 320-259-2000 • Fax: 320-259-2227

DeZURIK, Inc. reserves the right to incorporate our latest design and material changes without notice or obligation.

Design features, materials of construction and dimensional data, as described in this bulletin, are provided for your information only and should not be relied upon unless confirmed in writing by DeZURIK, Inc. Certified drawings are available upon request.